



Parent Meeting Introduction to Read Write Inc.

Reading changes everything


Teach a child to read and keep that child reading and we will change everything.

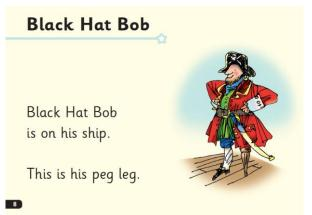
And I mean everything.


Jeanette Winterson




Who is Read Write Inc. for?



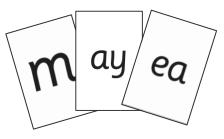








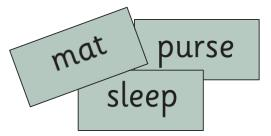
Read Write Inc. Phonics daily lessons















Based Hill Comp	2003/20/2000	2293770f20tm	200873080000	Territoria in	The ST TOTAL CO.	Phonics.
Get \	∑ Get W Purple	∑ Get \	Get W Orange	Get W Yellow Yellow Yellow Yellow Yellow Set W Yellow Yell	Character State Control Contr	Get Writing! Grey Book
43	<	< ≥	₹3	<3	<	C STORES
☆ ===	See See 2 Pargle Sher See 2 Pargle Sher See 2 Pargle Sher See 3 Pargle see State See See See See See See See See See S	The later of the l	I elling pullellier for hel it I mage linguistic 5-12 and ther fution funds	S riding authorities für Set S belie e Story bendes 1-21 and then declare bende	Select Else Seriet Else Seriet Else Seriet Else Seriet Seriet Else	\Rightarrow
43	{ 3	<3	43	43	₹3	\$ \\ \(\)
€}	☆ .	Σ	Σ}	∑} .	Σ} .	
₹3 €	< </th <th><3 €</th> <th>< <!--</th--><th>₹3 🐔</th><th><</th><th>4 2 2</th></th>	<3 €	< </th <th>₹3 🐔</th> <th><</th> <th>4 2 2</th>	₹3 🐔	<	4 2 2
Σ}	Σ}	Σ	<u> </u>	Σ>	Σ}	Emercial and by North Vision 2




Progress groups

- Group children by phonic stages.
- Teach to the group's challenge level.
- Re-assess all children every half term.



One-to-one tutoring – 'keep up, not catch up!'





What is phonics?

Sounds

mat

ship

Graphemes

demonstrate, containing, roamed, trivial, injured, whimper



English alphabetic code

- 44 sounds
- 26 letters
- Over 150+ graphemes (letter combinations)

One of the most complex alphabetic codes in the world.




Speed Sounds Set 1 and Set 2

Consonant sounds – stretchy

f	l	m	n	r	S	V	Z	sh	th	ng nk
										ر

Consonant sounds – bouncy



Vowel sounds – bouncy

Vowel sounds – stretchy

a e i o u ay ee	igh ow	
-----------------	--------	--

Vowel sounds – stretchy

|--|



Pure Sounds (ruthmiskin.com)

Sound pronunciation guide





Speed Sounds Set 3

Consonant sounds

f	l	m	n	r	S	V	Z	sh	th	ng
ff	ll	mm	nn	rr	SS	ve	ZZ	ti		nk
ph	le	mb	kn	wr	se		s	ci		
					С		se			
					ce					

b	С	d	g	h	j	р	qu	t	w	Х	y	ch
bb	k	dd	99		g	pp		tt	wh			tch
	ck				ge							
	ch				dge							


Vowel sounds

a	е	i	O	u	ay	ee	igh î-e	ow o-e
	ea				ay a-e	e-e	î-e	о̂-е
					ai	y	ie	oa
						ea	i	0
						e	y	

00	00	ar	or	air	ir	ou	oy	ire	ear	ure
û-e			oor	are	ur	ow	oi			
ue			ore		er					
ew			aw							
			au							



Sounds + blending = word reading



sat



Meet Fred





Teach spelling using Fred Fingers

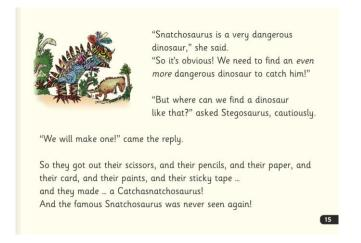




Three reads

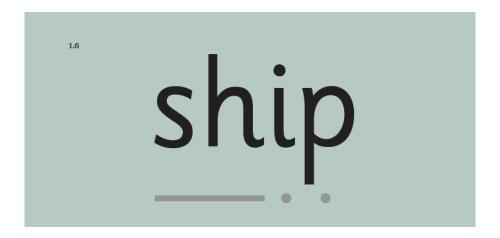









'Special Friends', 'Fred Talk'







Red Words

I

said

This is Red Hat Rob.



"I will grab that cash box," he said.



Which books will children bring home?













Welcome to the Read Write Inc. Phonics eBook Library.

Here you'll find eBooks of the core Storybooks for *Read Write Inc. Phonics*, from the Sound Blending books to Grey level. There are also two non-fiction eBooks for each level, from Green to Grey. Click the resources tab to explore the collection, or download our overview chart for a full list.

You can assign these eBooks for pupils to read at home after the 'third read' of the book in class.

Ready to get started? Find out how to set up individual student logins and more on our support site.

Not subscribed yet? Find out how to subscribe to the Read Write Inc. Phonics eBook Library.





Virtual Classroom films





How do I use the Virtual Classroom?

- 1. Set aside 10 minutes to watch a film with your child each day.
- 2. Find a quiet space for your child to watch the film on a laptop or tablet.
- 3. Praise your child as they join in with the lesson make it fun!

The more they practise using these films, the quicker they'll learn to read.



What can I do?

- 1. Use pure sounds rather than letter names.
- 2. Use Fred Talk to help your child to read and spell words.
- 3. Listen to your child read their Storybook every day.
- 4. Watch the Virtual Classroom films together.
- 5. Read stories to your child every day.



Online resources available

Ruth Miskin Parents' Page:

https://www.ruthmiskin.com/parents/

Ruth Miskin Facebook:

https://www.facebook.com/miskin.education

Free e-books for home reading:

http://www.oxfordowl.co.uk/Reading/



Any questions?



